

SPRAYER SELECTION GUIDE

200L - 400L COMPACT SPRAYERS & SMALL 3PL

					130	
	12V Marshal-Q & Elite Pro	12V UTV Field Boss	Eng Drive UTV Field Boss	Marshal Plus & Ranger Sprayers	PTO 22L/min Spraylink 3PL	
Catalogue Page No.	9-10	11	11	9-10	22	
Boom spray width	3-4.5m	6-8m	6m	3-4.5m	3-4.5m	
Boomless Nozzle Width	6-7m	12-14m	10-12m	6-7m	6-7m	
Max Hose Reel Length	50m	30m	50m	50m	50m	
Task						
Spot Spraying	////	//	///	/////	///	
Fencelines	////	//	////	/////	////	
Booms & Boomless Nozzle Spraying	///	////	////	////	////	
Weed spraying with pressure	//	///	/////	/////	/////	
Coverage	//	√√	////	/////	////	
Target						
Woody Weeds	//	✓	////	/////	////	
Pasture Weeds	//	///	/////	/////	/////	
Parks & Garden	1111	✓	/////	1111	1111	

COMPACT & VERSATILE

AGRICULTURAL & INDUSTRIAL SPRAYERS FOR THE HOME GARDENER, TO THE PROFESSIONAL LANDSCAPE CONTRACTOR, TO THE LARGE FARM & PROPERTY OWNERS.

The Rapid Spray range of sprayers feature many unique products not found elsewhere as we design and manufacture new and innovative spray equipment based on customer requirements and feedback. Products such as the Buddy Smart Reel®, Spot Ranger 12 volt sprayer and Spray Marshal Plus units are just some of these unique products that are designed to make your job easier!



400L - 1500L LARGE SPRAYERS & TRAILERS, 250L MARSHAL PRO, & LARGE 3PL

NAMES .	Field & Trailer Sprayers - 22L/min	Scout, Marshal Pro, Field & Trailer Sprayers - 34L/min	Scout, Field & Trailer Sprayers - 54L/min	Field & Trailer Sprayers - 75L/min	Silver Selection 3PL - 75L/min
Catalogue Page No.	18-21	8,14,18-21	14,18-21	18-21	23
Boom spray width	6m	6-8m	8-10m	10-12m	10-12m
Boomless Nozzle Width	10-12m	12-14m	14-16m	17-18m	17-18m
Max Hose Reel Length	100m	150m	2 x 150m	50m	50m
Task					
Spot Spraying	///	///	V V V	//	V V V
Fencelines	1111	////	////	///	////
Booms & Boomless Nozzle Spraying	////	////	////	/////	1111
Weed Pressure	1111	/////	/////	////	////
Coverage	////	/////	/////	/////	/////
Target					
Woody Weeds	////	/////	/////	////	////
Pasture Weeds	////	////	////	/////	/////
Parks & Garden	///	////	////	/////	/////



JACTO SPRAYERS BACKPACK SPRAYERS

Jacto, a manufacturing company in Brazil, are known worldwide for their robust and reliable sprayers for domestic, commercial and industrial spraying. Keep your property clean and green with the easy to use hand-held compression sprayer.





PCD0005L

JACTO COMPRESSION **SPRAYER**

1m spray hose Stainless steel lance Adjustable cone nozzle Pressure relief valve 3 year warranty



12L JACTO KNAPSACK SPRAYER

1.3m spray hose Stainless steel lance Adjustable cone nozzle with large capacity pressure chamber 3 year warranty



16L JACTO INDUSTRIAL SPRAYER

1.5m chemical hose Stainless steel lance Cone & fan nozzles supplied Suitable for aggressive chemicals & diesel 3 year warranty





JACTO LITHIUM

Stainless steel spray lance

ION SPRAYER

Jacto proudly manufacture the worlds most advanced battery powered backpack sprayers. With features such as, hydraulic agitation, multiple pressure settings, a walking pace (speed) indicator and built in self diagnostics - from the farmer to the landscape professional, these are the sprayers of choice!











8HR RUN 5 SPEED

JACTO LITHIUM ION SPRAYER

Stainless steel lance with heavy duty trigger Adjustable nozzle & hydraulic agitator 5 speed pump Walking pace indicator Battery charger 8hr continuous operation 3 year warranty

BED BOOM

3HR RUN 1 SPEED

Quadruple nozzle bed boom with fan nozzles to suit all Jacto Sprayers - ATJ00B



CONE NOZZLE

Blue adjustable cone nozzle to suit PCD0005L / PCD0012L & PCI0016L

C IP325787 \$9.30



SILVER SELECTION **SPOT SPRAYER - 12 VOLT**

Compact and easy to use, the Silver Selection range of spot sprayers have a UV stabilised tank for long life, up to 4.5 metres of spray hose, 2.4 metres of electrical cables with battery clips and drain plug for easy cleaning.









900(L) x 620(W) x 500(H)



865(L) x 390(W) x 345(H)









WITH 3M BOOM 7.5L/min 60psi pump Option: 4m Boom

SVK0150L0077B4 - **\$2,186**

225L CAPACITY

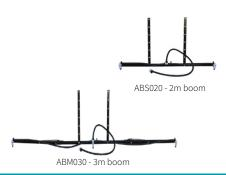






ADD ON - ACCESSORIES

Code	Description	RRP inc.
ABS020	Silver Selection Boom 2M spray width - suits 150L & 225L sprayers only	\$130
ABS030	Silver Selection Boom 3M spray width - breakaway & fold up arms - suits 150L & 225L sprayers only	\$330
ABS040	Silver Selection Boom 4 metre spray width - breakaway $\&$ fold up arms - suits 150L $\&$ 225L sprayers only	\$385





RUST PROOF

SPOT RANGER

12 VOLT SPRAYER

GENUINE DELAVAN 8.3 L/MIN 60 PSI PUMP 12 Volt pump pressure

COMPACT & SLIMLINE

CUSTOM MOULDING FOR STRAPS & LIFTING Safely transfer or tie it down without slipping



6M X 10MM SPRAY HOSE With quality Powerjet spray gun

95L SPOT RANGER SPRAY UNIT MADE WITH UV RESISTANT POLY MATERIAL

Every Rapid Spray tank is made from tough and resilient poly material. UV stabilised with an industry leading 15 year tank warranty and zero maintenance required, the Rapid Spray tank range will mark it's territory for many years to come. Contact your local dealer or visit rapidspray.net to view the full range of proven performers.



SPOT RANGER SERIES

12V QUAD & TRAILER SPRAYERS















8.3L/min 60psi 12V Delavan pump, pressure regulator & gauge, Powerjet spray gun & 6m x 10mm spray hose. 1000(L) x 480(W) x 490(H)











8.3L/min 60psi 12V Delavan pump, pressure regulator & gauge, Powerjet spray gun, 6m x 10mm spray hose, zero-turn trailer kit + 2m spray boom. 1200(L) x 1000(W) x 810(H)



8.3L/min 60psi 12V Delavan pump, pressure regulator & gauge, Powerjet spray gun, 6m x 10mm spray hose, zero-turn trailer kit + 2m spray boom. 1200(L) × 1100(W) × 810(H)



Suits 60L & 95L Spot Ranger Units



ADD ON - ACCESSORIES

regulator and gauge, Powerjet spray gun,

6m x 10mm spray hose, zero-turn trailer kit, and 3m spray boom. 1200(L) x 1000(W) x 810(H) - folded







Code	Description	RRP inc.
ABS020	Silver Selection Boom 2 metre spray width	\$130
ABS030	Silver Selection Boom 3 metre spray width - breakaway & fold up arms	\$330
ABS040	Silver Selection Boom 4 metre spray width - breakaway & fold up arms	\$385

Breakaway and fold up arms on ABS030/040. Sturdy powder coated steel frame. 140 degree deflector nozzles. Spray approx. 1m each.



DISCLAIMER - Booms listed in size by the maximum spray width achieved. Physical length of the boom may differ from widths above.



Limited payload and out of control weeds? The Marshal Sprayer range is the solution - built for purpose to save valued space while still maintaining high spraying performance, the versatile range has an option to meet every budget and requirement.



HANDLES & TIE DOWN POINTS

at front and back for easy lifting and/or tie-down

COMMANDO PUMP KIT WITH HONDA GX35

New standard 3 x ½" outlet with ball valves rated to 100psi

COMPACT DIMENSIONS

space saving design makes for efficient fit into UTV





MANUAL OR AUTO REELS

upgrade from manual reel to Buddy Smart Reel® for ultimate performance

10L HANDWASH TANK

with tap for easy cleaning

STEP-BAFFLED TANK

help reduces slosh-andsurge in the tank as well as complete drainage

\$2,699 RRP INC. GST



\$4,250 RRP INC. GST
SU0250AL0076R5

7.6L/min 100psi 12V Delavan pump 50m x 10mm Buddy Smart Reel® Pressure regulator & gauge Powerjet spray gun

910 (L) x 730 (W) x 940 (H)



\$5,790 RRP INC. GS

SU0250AL0120R18

12L/min 360psi Commando Pump GX35 Honda engine 100m x 8mm Buddy Smart Reel® Turbo 400 spray gun Pressure regulator & gauge Suction Filter

910 (L) x 730 (W) x 940 (H)

12V DELAVAN PUMP	Max Flow	Max Pressure	Reel type	Dimensions	Code	RRP inc.
250L Spray Marshal-Q	8.3L/min	60psi	30m Manual Reel w/ Powerjet gun	910(L) x 730(W) x 700(H)	SU0250AL0083H	\$1,650
400L Spray Marshal-Q	8.3L/min	60psi	30m Manual Reel w/ Powerjet gun	1440(L) × 730(W) × 700(H)	SU0400BL0083H	\$2,110
250L Buddy® Marshal-Q	7.6L/min	100psi	50m Buddy® Reel w/ Powerjet gun	910(L) x 730(W) x 700(H)	SU0200AL0076R5	\$4,250
400L Buddy® Marshal-Q	7.6L/min	100psi	50m Buddy® Reel w/ Powerjet gun	1440(L) x 730(W) x 940(H)	SU0400BL0076R5	\$4,708
HONDA GX35 & COMMAN	NDO PUMP	360psi	30m Manual Reel w/ Turbo gun	910(L) x 730 W) x 940(H)	SU0250AL0120H	\$2,699
400L Marshal Plus	12L/min	360psi	30m Manual Reel w/ Turbo gun	1440(L) × 730(W) × 700(H)	SU0400BL0120H	\$3,071
250L Buddy® Marshal Plus	12L/min	360psi	50m Buddy® Reel w/ Turbo gun	910(L) x 730(W) x 940(H)	SU0250AL0120R5	\$5,440
400L Buddy® Marshal Plus	12L/min	360psi	50m Buddy® Reel w/ Turbo gun	1400 (L) x 730 (W) x 940 (H)	SU0400BL0120R5	\$5,812



The all new Marshal Pro stands out from the rest as a powerful, compact spray unit built for the UTV. With high performance pump and engine set-up and the option for the Buddy Smart Reel® makes for a dynamic and robust UTV sprayer.





MARSHAL PRO

33L/min 580psi Maruyama Pump GX200 Honda Engine 50m Manual Hose Reel Pistol Grip spray gun Pressure Regulator & Gauge Suction Filter





BUDDY® MARSHAL PRO

33L/min 580psi Maruyama pump GX200 Honda engine 50m Buddy Smart Reel® Turbo 400 spray gun Pressure regulator & gauge Suction Filter

\$7,100 RRP INC. GST
SU0250AL0330R5

HONDA GX200 & MARUYAMA PUMP

	Max Flow	ax Flow Max Pressure Reel type		Dimensions	Code	RRP inc.
250L Marshal Pro	33L/min	580psi	30m Manual Reel w/ Pistol Grip gun	910(L) x 730 W) x 940(H)	SU0250AL0330H3	\$4,898
250L Marshal Pro	33L/min	580psi	50m Manual Reel w/ Pistol Grip gun	910(L) x 730 W) x 940(H)	SU0250AL0330H5	\$5,023
250L Buddy® Marshal Pro	33L/min	580psi	50m Buddy® Reel w/ Turbo 400 gun	910(L) x 730 W) x 940(H)	SU0250AL0330R5	\$7,100
250L Buddy® Marshal Pro	33L/min	580psi	100m Buddy® Reel w/ Turbo 400 gun	910(L) x 730 W) x 940(H)	SU0250AL0330R1	\$7,450

BUILT FOR THE UTV

SPRAYSCOUT



YOUR FIRST LINE OF DEFENCE






SPRAYSCOUT - 360L & 600L

SPRAYSCOUT MANUAL | **SPRAYSCOUT BUDDY**®

SPRAYSCOUT TWIN BUDDY®

Our most nimble sprayer yet, the SprayScout has been designed with the UTV or dual cab ute in mind, allowing you to reach those hard-to-get-to places. Make the SprayScout your own - what size tank, 360L or 600L? Which pump and motor? Do you want the Buddy Smart Reel® or manual reel? Twin reel or single reel? Whatever options you go with, the SprayScout is built compact and tough, giving you the spraying power you want and the mobility you need.



 $\textbf{DISCLAIMER:} \ \ \text{Weights and dimensions mentioned may vary due to the manufacturing process.}$



SPRAYSCOUT - 360L & 600L

SPRAYSCOUT MANUAL | **SPRAYSCOUT BUDDY**® | **SPRAYSCOUT TWIN BUDDY**®







SPRAYSCOUT MANUAL

	Pump	Spray Gun	30m Manual Hose	50m Manual Hose
360L SprayScout Manual 860(L) x 1130(W) x 930(H) GX200 Honda Motor	Maruyama 33L/min 580psi	Pistol Grip	\$5,668 PUS0360L0330H3	\$5,884 PUS0360L0330H5
	Bertolini 54L/min 580psi	Pistol Grip	\$6,124 PUS0360L0540H3	\$6,341 PUS0360L0540H5
600L SprayScout Manual 935(L) × 1130(W) × 1330(H) GX200 Honda Motor	Maruyama 33L/min 580psi	Pistol Grip	\$6,234 PUS0600L0330H3	\$6,464 PUS0600L0330H5
	Bertolini 54L/min 580psi	Pistol Grip	\$6,717 PUS0600L0540H3	\$6,947 PUS0600L0540H5

SPRAYSCOUT BUDDY®

	Pump	Spray Gun	100m Buddy Smart Reel®	150m Buddy Smart Reel®
360L SprayScout Buddy® 860(L) × 1130(W) × 930(H) GX200 Honda Motor	Maruyama 33L/min 580psi	Turbo 400	\$9,920 PUS0360L0330R1	\$10,156 PUS0360L0330R6
	Bertolini 54L/min 580psi	Turbo 400	\$10,691 PUS0360L0540R1	\$10,936 PUS0360L0540R6
600L SprayScout Buddy® 935(L) x 1130(W) x 1330(H) GX200 Honda Motor	Maruyama 33L/min 580psi	Turbo 400	\$10,447 PUS0600L0330R1	\$10,689 PUS0600L0330R6
	Bertolini 54L/min 580psi	Turbo 400	\$10,930 PUS0600L0540R1	\$11,174 PUS0600L0540R6

SPRAYSCOUT BUDDY® TWIN

	Pump	Spray Gun	Twin 100m Buddy Smart Reel®	Twin 150m Buddy Smart Reel®
360L SprayScout Buddy Twin 860(L) × 1170(W) × 930(H) GX200 Honda Motor	Maruyama 33L/min 580psi	Turbo 400	\$13,804 PUS0360L0330TR1	\$14,283 PUS0360L0330TR6
	Bertolini 54L/min 580psi	Turbo 400	\$14,279 PUS0360L0540TR1	\$14,757 PUS0360L0540TR6
600L SprayScout Buddy® Twin 935(L) x 1170(W) x 1330(H) GX200 Honda Motor	Maruyama 33L/min 580psi	Turbo 400	\$14,447 PUS0600L0330TR1	\$14,939 PUS0600L0330TR6
	Bertolini 54L/min 580psi	Turbo 400	\$14,935 PUS0600L0540TR1	\$15,428 PUS0600L0540TR6

FARMMAX ATV TRAILER SPRAYERS

200L - 400L SINGLE & DUAL AXLE

ATV trailers are a versatile option for many around the farm spraying jobs. Their low ground pressure means they won't bog as easily on soft ground and will cause less damage to crops and pasture. Features include high flotation tyres for boggy paddocks, hot dip galvanised frame for durability, adjustable height tow hitch, multiple pump and hose combinations and standard with boom mount brackets.





FARMMAX ELECTRIC	12V DELAVA	N PUMP			
	Max Flow	Max Pressure	Hose & Spray Gun	Code	RRP inc.
200L Single axle trailer	7.6L/min	100psi	6m x 10mm hose & Powerjet Gun	PRAV0200L0076	\$3,286
200L Single axle trailer	15.2L/min	60psi	6m x 10mm hose & Powerjet Gun	PRAV0200L0152	\$3,361
400L Dual axle trailer	7.6L/min	100psi	6m x 10mm hose & Powerjet Gun	PRAVD0400L0076	\$4,831
400L Dual axle trailer	15.2L/min	60psi	6m x 10mm hose & Powerjet Gun	PRAVD0400L0152	\$4,906
FARMMAX COMMANDO	RAPID COMI	MANDO PUMP & (GX35 HONDA ENGINE		
	Max Flow	Max Pressure	Hose, Reel & Spray Gun	Code	RRP inc.
200L Single axle trailer	12L/min	360psi	30m x 8mm hose / manual reel & Turbo 400 gun	PRAA0200L0120H	\$4,531
400L Dual axle trailer	12L/min	360psi	30m x 8mm hose / manual reel & Turbo 400 gun	PRAAD0400L0120H	\$5,816
FARMMAX ULTRA	BERTOLINI I	PUMP & GX200 H	ONDA ENGINE		
	Max Flow	Max Pressure	Hose, Reel & Spray Gun	Code	RRP inc.
200L Single	22L/min	290psi	30m x 10mm hose on manual reel with pistol grip spray gun	PRAA0200L0220H3	\$5,788
axle trailer	34L/min	580psi	$30\mathrm{m}\mathrm{x}10\mathrm{mm}$ hose on manual reel with pistol grip spray gun	PRAA0200L0340H3	\$6,748
400L Dual	22L/min	290psi	30m x 10mm hose on manual reel with pistol grip spray gun	PRAAD0400L0220H3	\$7,786
axle trailer	34L/min	580psi	$30\mathrm{m}\mathrm{x}10\mathrm{mm}$ hose on manual reel with pistol grip spray gun	PRAAD0400L0340H3	\$8,301

ACCESSORIES - ADD-ON







UPGRADE TO 50M BUDDY SMART REEL® Increase efficiency and power ATHB050M10 FROM: \$2,869



ULTIMATE FIELD SPRAYER

WITH MANUAL HOSE REEL OR BUDDY SMART REEL®

QUALITY NYLON HOSE

Up to 150m of 10mm ID nylon hose for tangle free performance

TWIN BUDDY® REELS

The ultimate field sprayer fits up to two radio controlled 150m Buddy Smart Reels® for efficiency

FULLY DRAINING SUMP TANKS

Easy to clean & get the most out of your spray with our fully draining sump tanks - Australian made with a 15 year warranty

SUCTION FILTER

Easy to access drain suction filter

GENUINE HONDA ENGINE

For reliability & longevity

BERTOLINI PUMPS

We only use quality components on our spray units for top performance - Italian Bertolini

15 YEAR TANK WARRANTY

THE ULTIMATE FIELD SPRAYER

Featuring a single frame which fits tanks from 400L - 1000L, pump and motor kits up to 75L/ min with GX200 Genuine Honda Engines, multiple hose reel options in sizes up to 150 metres and twin reel configurations. Bertolini regulators and easy access suction filter. Many more upgrades and options available.

Made in Australia, the Ultimate is the definite choice for the farmer, professional spray contractor and anyone who has serious spraying tasks at hand! Contact your local dealer or visit rapidspray.net to view the full range of proven performers.



HOT DIP GALVANISED FRAME

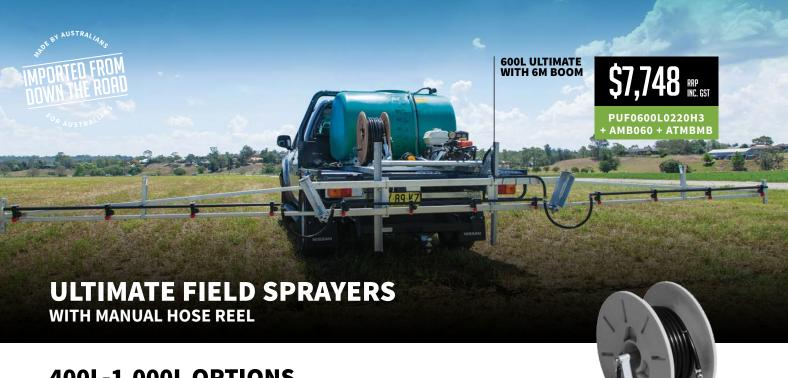
Robust & built to last - Featuring front & side fork pockets - easy to store and load



UNIVERSAL FRAME

Frame fits tanks from 400L - 1,000L - making it easy to upgrade





400L-1,000L OPTIONS WITH 30M MANUAL HOSE REEL

BERTOLINI POLY 2020 PUMP & GX200 HONDA ENGIN	E				
	Dimensions	Max Flow	Max Pressure	Code	RRP inc.
400L Ultimate Field Sprayer with 30m manual hose reel	1950(L) x 1150(W) x 650(H)	22L/min	290psi	PUF0400L0220H3	\$5,614
600L Ultimate Field Sprayer with 30m manual hose reel	1950(L) × 1150(W) × 890(H)	22L/min	290psi	PUF0600L0220H3	\$5,838
800L Ultimate Field Sprayer with 30m manual hose reel	1950(L) × 1200(W) × 700(H)	22L/min	290psi	PUF0800L0220H3	\$6,349
1,000L Ultimate Field Sprayer with 30m manual hose reel	1950(L) x 1200(W) x 1045(H)	22L/min	290psi	PUF1000L0220H3	\$7,023
BERTOLINI POLY 2073 PUMP & GX200 HONDA ENGIN	E				
400L Ultimate Field Sprayer with 30m manual hose reel	1950(L) x 1150(W) x 650(H)	75L/min	218psi	PUF0400L0750H3	\$6,568
600L Ultimate Field Sprayer with 30m manual hose reel	1950(L) x 1150(W) x 890(H)	75L/min	218psi	PUF0600L0750H3	\$6,678
800L Ultimate Field Sprayer with 30m manual hose reel	1950(L) x 1200(W) x 700(H)	75L/min	218psi	PUF0800L0750H3	\$7,106

218psi

PUF1000L0750H3

\$7,778

1,000L Ultimate Field Sprayer with 30m manual hose reel 1950(L) x 1200(W) x 1045(H) 75L/min



ACCESSORIES - ADD-ON









400L-1,000L OPTIONS

WITH BUDDY® SMART REMOTE CONTROLLED AUTO-REWIND HOSE REELS



DISCLAIMER - Tank dimensions may vary slightly due to manufacturing processes.

UPGRADE















a farmer, a professional spraying contractor or a council needing an ultimate spraying machine for your parks and gardens or roadside vegetation work, the GreenMax will be your choice due to its vast options of spraying systems. Perfect for off-road use including mine sites as we can build your trailer to MDG15 requirements on request.

All new GreenMax Spray Trailers are fully customisable to suit your specific spraying requirements. Whether you are



ADD IT ON - ACCESSORIES

BUDDY SMART REELS®

How efficient can you get? Add a second Buddy Smart Reel® to your trailer to get the job done twice as fast. Sizes up to 150m length.



longevity & durability

20L MIXER BIN

Side mount steel frame. 3 way valve bank, mixing nozzles, ball valve, suction venturi, hose to fill tank.



Pressures from 215psi - 580psi

FOAM MARKER

Double sided deluxe foam marker kit with in-cab controller for left/right selection



FIELDLINK

TAKE BACK SPRAYING



400L 600L 800L

The all-new Buddy Smart Reel® is your tangle proof solution to spraying the most stubborn weeds in the trickiest of places. Featuring a four-roller hose guide for smooth free running hose, a 'MyPace' auto rewind remote with 2km radius and an impressive three year warranty that's always got your back.






FIELDLINK - 3 POINT LINKAGE SPRAYER

FIELDLINK ECO | FIELDLINK PRO

Take back spraying with the all-new market leading FieldLink. With the in-built hand wash tank, easy to access controls or the optional hose reel upgrade, the FieldLink has been designed and built to making spraying easier in the field.





FIELDLINK ECO

	Max Flow	Max Pressure	Dimensions	Code	RRP inc.
400L w/ Bertolini pump, 3-way regulator, $15m \times 10mm$ hose, Powerjet Pistol Grip spray gun, 15L handwash tank with tap, sight gauge and adjustable PTO shaft	75L/min	217psi	1120 (L) × 660 (W) × 1250 (H)	SLF0400L	\$3,056
600L w/ Bertolini pump, 3-way regulator, 15m x 10mm hose, Powerjet Pistol Grip spray gun, 15L handwash tank with tap, sight gauge and adjustable PTO shaft	75L/min	217psi	1200 (L) × 900 (W) × 1250 (H)	SLF0600L	\$3,557
800L w/ Bertolini pump, 3-way regulator, 15m x 10mm hose, Powerjet Pistol Grip spray gun, 15L handwash tank with tap, sight gauge and adjustable PTO shaft	75L/min	217psi	1220 (L) × 900 (W) × 1405 (H)	SLF0800L	\$4,869

FIELDLINK PRO

	Max Flow	Max Pressure	Dimensions	Code	RRP inc.
400L w/ Bertolini pump, 3-way multi-control regulator & gauge, 15m x 10mm hose, Powerjet Pistol Grip spray gun, 15L handwash tank with tap, 40L fresh water tank with 3-way changeover valve, sight gauge and adjustable PTO shaft	75L/min	217psi	1120 (L) x 660 (W) x 1250 (H)	PLF0400L0750	\$4,164
600L w/ Bertolini pump, 3-way multi-control regulator & gauge, 15m x 10mm hose, Powerjet Pistol Grip spray gun, 15L handwash tank with tap, 40L fresh water tank with 3-way changeover valve, sight gauge and adjustable PTO shaft	75L/min	217psi	1200 (L) x 900 (W) x 1250 (H)	PLF0600L0750	\$4,666
800L w/ Bertolini pump, 3-way multi-control regulator & gauge, 15m x 10mm hose, Powerjet Pistol Grip spray gun, 15L handwash tank with tap, 40L fresh water tank with 3-way changeover valve, sight gauge and adjustable PTO shaft	75L/min	217psi	1220 (L) x 900 (W) x 1405 (H)	PLF0800L0750	\$5,978

DISCLAIMER - Dimensions do not include regulator, boom attachments or hose reel. Dimensions may vary due to manufacturing process.

ADD IT ON - ACCESSORIES

BOOMLESS NOZZLE KITS



RRP inc.	Code	Spray Width
\$210	ABK05FLK	≤ 14m
\$221	ABK10FLK	≤ 16m
\$326	ABK20FLK	≤ 17m

STAINLESS STEEL BOOM



Width	Code	RRP inc.				
6m	ABM060FLK	\$1,691				
8m*	ABM080EXTFLK	\$399				
10m*	ABM100EXTFLK	\$645				
*Attach to ABM060FLK. Extension pieces only.						

POLY MANUAL HOSE REEL When you can't get to those hard to

When you can't get to those hard to reach weeds, make sure you have a hose reel on hand to make your job easier in the field.



ATHW05B030M11FL **\$572**

BUDDY SMART REEL® - 50M

Upgrade with the Buddy Smart Reel, a unique, radio controlled autoreel with 'My-Pace' remote offering custom rewind speeds.



ATHB050M10FL **\$3,012**



Increase the usefulness of your small tractor with a Spraylink linkage sprayer and tough poly boom. Add a hose reel and reach up to 30 metres from where you park! All small 3PL Spraylink units come fitted with 6m x 10mm spray hose and gun, pressure regulator and gauge, two stage filtration and calibrated tank for easy measurement.



SPRAYLINK 12V SPRAYER

With Delavan 12V pump





SPRAYLINK PTO UNIT

22L/min Bertolini Pump 3m Poly Boom





SPRAYLINK 3-POINT LINKAGE

12V OR PTO DRIVE PUMP OPTIONS - CHOOSE YOUR TANK THEN ADD ACCESSORIES

With Delavan 12 Volt pump	Max Flow	Max Pressure	Dimensions	Code	RRP inc.
200L w/ Delavan pump & one-way regulator, hose & spray gun	7.5L/min	60psi	940(L) x 750(W) x 980(H)	PLV0200L0077	\$2,745
300L w/ Delavan pump & one-way regulator, hose & spray gun	7.5L/min	60psi	940(L) x 750(W) x 1180(H)	PLV0300AL0077	\$2,915

With PTO drive pump	Max Flow	Max Pressure	Dimensions	Code	RRP inc.
200L w/ Bertolini pump & one-way regulator, hose & spray gun	22L/min	290psi	940(L) x 750(W) x 980(H)	PLP0200L0220	\$3,645
300L w/ Bertolini pump & one-way regulator, hose & spray gun	22L/min	290psi	940(L) x 750(W) x 1180(H)	PLP0300AL0220	\$3,810

ADD IT ON - ACCESSORIES



Auto hose reel with MyPace remote control. See page 29 for

\$3,168 ATHB050M10 + ASKHBL02



MANUAL HOSE REEL 30m with side mount

\$537 ATHW05X030M10



VERSATILE BOOM KIT Up to 4m spray width

\$490 ABVL040

POLY BOOM 3 metre

\$945 ABP030

4 metre \$975 ABP040



BOOMLESS NOZZLE KITS

7m spray width

\$165 15m spray width ABK05K

\$185 Requires 11.4L/min pump



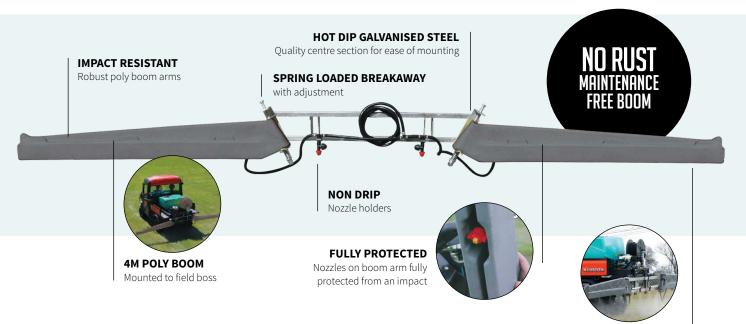
battery charger \$975 ATF0004S



POLY BOOM

SPRAY BOOM

Poly booms offer amazing impact resistance and zero corrosion. Lets face it, who doesn't have the occasional accident when you're out there boom spraying? Features include - fully protected nozzles, spring loaded breakaway along the entire arm for superior impact resistance, no rust or cracking, completely maintenance free



POLY BOOM OPTIONS

Description	Spray width	Code	RRP inc.
3 metre X-fold poly boom w/ breakaway boom arms	3 metres	ABP030	\$945
4 metre X-fold poly boom w/ breakaway boom arms	4 metres	ABP040	\$975
6 metre X-fold poly boom w/ breakaway boom arms	6 metres	ABP060	\$1,999

"IT TAKES ALL THE PUNCHES & THEN SPRINGS RIGHT BACK INTO ACTION"

- RAPID SPRAY RAY



POLY BOOM IN ACTION


DISCLAIMER - Booms listed in size by the maximum spray width achieved. Physical length of boom may differ from widths above.



STEEL BOOM

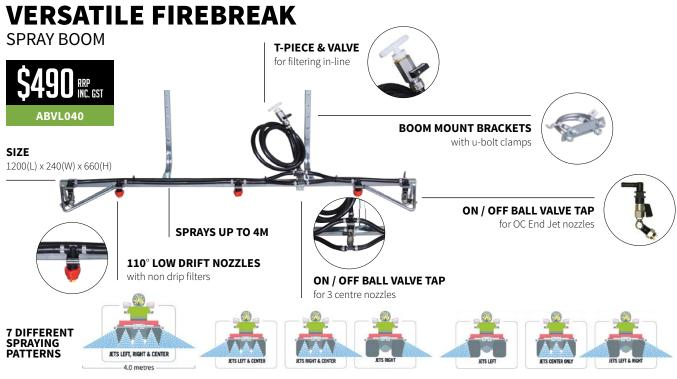
SPRAY BOOM

Description	Spray width/dimensions	Code	RRP inc.
6 metre X-fold steel boom w/ breakaway boom arms	6 metres	ABM060	\$1,610
8 metre X-fold steel boom w/ breakaway boom arms	8 metres	ABM080	\$1,990
10 metre X-fold steel boom w/ breakaway boom arms	10 metres	ABM100	\$2,224
Field Sprayer boom mounts (left & right)	1300(L) × 800(W) × 100(H)	ATMBMB	\$300



DISCLAIMER - Booms listed in size by the maximum spray width achieved. Physical length of the boom may differ from widths above. Boom comes disassembled.







0.5M SHROUDED BOOM (Left & Right)

Inc. hose & breakaway mounting bracket Dimensions folded: 1150(L) x 350(W) x 400(H)

LEFT ABT005L **\$748** RIGHT ABT005R **\$748**

1M SHROUDED BOOM (Left & Right)

Inc. hose & breakaway mounting bracket Dimensions folded: 1400(L) x 300(W) x 400(H)

LEFT ABT010L **\$886** RIGHT ABT010R **\$886**





2M SHROUDED BOOM WITH LEFT & RIGHT BREAKAWAY

Inc. hose & breakaway mounting bracket Dimensions folded: 1220(L) x 450(W) x 930(H) ABT020 **\$1,956**

These booms are a great choice for vineyards, orchards, tree-lines and sensitive spraying areas



DISCLAIMER - Booms listed in size by the maximum spray width achieved. Physical length of the boom may differ from widths above.



Boomjet and boomless nozzles offer a great alternative to traditional boom sprayers in rough and scrubby country. Spraying out up to 17 metres from a single central point they are great for weed control and fertiliser application.



BOOM JET RANGE

) Bar	L/min (max)	Spray width	RRP inc.
	1.5	7.26	10.2	
ABJ006	2.0	8.38	10.3	\$559
	2.5	9.37	10.5	
	1.5	11.16	12.0	
ABJ010	2.0	12.89	12.1	\$559
	2.5	14.41	12.3	
	1.5	24.00	14.3	
ABJ020	2.0	27.72	15.2	\$559
	2.5	30.99	15.8	
	1.5	47.44	17.1	
ABJ040	2.0	54.78	18.2	\$559
	2.5	61.25	19.2	



BOOMLESS NOZZLE RANGE

	Bar	L/min (max)	Spray width	Pump	RRP inc.
	3.0	3.8	7.0		
ABK02	3.5	4.18	7.3	> 7.5L/min	\$149
	4.0	4.156	7.6		
	3.0 7.6 14.0				
ABK05	3.5	8.36	14.6	> 11.4L/min	\$169
	4.0	9.12	15.2		
	3.0	15.9	15.2		
ABK10	3.5	17.4	15.8	> 19L/min	\$179
	4.0	18.9	16.0		
	3.0	22.4	16.4		
ABK20	3.5	25.5	17.0	> 30L/min	\$285
	4.0	27.0	17.6		

BOOMLESS NOZZLE - EASY TO CHANGE PLATES

Achieve either a 180° or 90° swath for your spray purposes



BOOMLESS NOZZLE

90° swath













with flat batteries



DISCLAIMER - Spray gun is not included. See page 31 for spray guns.

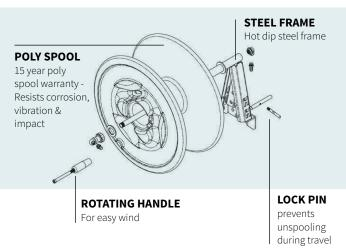
HIGH PRESSURE PERFORMANCE

EASY 4 BOLT MOUNTING

Rated to 1,000 PSI

POLY RAPID REEL

30, 50 & 100M - MANUAL HOSE REELS







With 10mm fittings



NO HOSE (BARE)

Size: 470(L) x 400(W) x 500 (H) ATHW05B10 30M /50M SIDE MOUNT

With 10mm fittings



NO HOSE (BARE)

\$385 RRP INC. GST

ATHW05X10

30M BASE MOUNT HOSE REEL

With 10mm diameter hose

Size: 470(L) x 400(W) x 500 (H)

ATHW05B030M10

30M SIDE MOUNT **HOSE REEL**

With 10mm diameter hose



ATHW05X030M10

50M BASE MOUNT HOSE REEL

With 10mm diameter hose



ATHW05B050M10

50M SIDE MOUNT **HOSE REEL**

Size: 470(L) x 400(W) x 500 (H)

With 10mm diameter hose



ATHW05X050M10

100M BASE MOUNT NO HOSE (BARE)

With 10mm fittings



ATHW10B10

100M BASE MOUNT

With 10mm diameter hose



ATHW10B100M10

Size: 615(L) x 450(W) x 650 (H)

Size: 615(L) x 450(W) x 650 (H)

Size: 470(L) x 400(W) x 500 (H)





With adjustable turbo atomiser, swivel & Viton seal. 725 PSI max. 400mm in length.



With adjustable turbo atomiser, swivel, Viton seal & alloy handle. 725 PSI max. 400mm in length.









300 PSI max. 5 - 15L/min max. 700mm in length.

ERGONOMIC SPRAY GUN

POWERJET



AHG112TRF





Complete lance for PCD0005L & PCD0012L Jacto Sprayers. 703mm in length.



With brass adjustable spray nozzle. 250 PSI max. 5 - 15L/min max.



PUMPS & MOTORS

PTO DRIVE I PUMP & GEAR BOX PUMP, REGULATOR, GEAR BOX & MOTOR

Bertolini ITALY is a household name for enduring quality and reliability in pumps. They run smoother and require less maintenance than their competitors.















PUMP & GEAR BOX



& GEAR BOX Poly 2020 22L/min 290psi 2 diaphragm pump Gear box suit 3/4 Key shaft

BERTOLINI PUMP
















BERTOLINI PUMP & GEAR BOX

(no engine) PA330 34L/min 580psi 3 diaphragm pump Gear box suit 34 Key shaft

BERTOLINI PUMP & GEAR BOX

(no engine) PA530 APL0540KGHK 54L/min 580psi 3 diaphragm pump Gear box suit 34 Key shaft

BERTOLINI PUMP & GEAR BOX (no engine)

Poly 2073 75L/min 218psi 3 diaphragm pump Gear box suit 34 Key shaft

MARUYAMA **PISTON PUMP** (no engine)

MSD 41 33L/min 580psi 3 piston pump includes Regulator Direct coupled 3/4 Key shaft

PUMP, REGULATOR, GEAR BOX & MOTOR



BERTOLINI PUMP GEAR BOX& GX200 HONDA MOTOR

Poly 2020 22L/min 290psi 2 diaphragm pump Coupled to GX200 Honda engine Bertolini Regulator and Gauge



APL0340KGHK

BERTOLINI PUMP GEAR BOX & GX200 HONDA MOTOR

PA330 34L/min 580psi 3 diaphragm pump Coupled to GX200 Honda engine Bertolini Regulator





BERTOLINI PUMP GEAR BOX & GX200 HONDA MOTOR

PA530 54L/min 580psi 3 diaphragm pump Coupled to GX200 . Honda engine Bertolini Regulator



BERTOLINI PUMP

GEAR BOX & GX200 HONDA MOTOR

Poly 2073 75L/min 218psi 3 diaphragm pump Coupled to GX200 . Honda engine Multi Control ARAG Regulator



MARUYAMA PISTON PUMP & GX200 HONDA MOTOR

MSD 41 33L/min 580psi 3 piston pump includes Regulator Direct coupled to GX200 Honda engine



DISCLAIMER - Images are indicative only. Quoted pump flow rates are open flow. Flow rates in real world applications will vary.

REGULATORS & BOOM CONTROL

BERTOLINI REGULATORS I ARAG REGULATORS I SOLENOID CONTROLLERS

Control your pump and spray nozzles accurately with our range of regulators and boom control systems. Upgrade to electric controls to do this form the comfort of your cab.

BERTOLINI REGULATOR

15 Bar 3 way STING regulator 90 L/min max 218 PSI max



ATRB15B09013M3K



BERTOLINI REGULATOR

40 Bar 3 way STING regulator 90 L/min max 580 PSI max



ATRB40B09013M3K

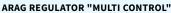


ARAG REGULATOR

Regulator & gauge 3 manual section valves 80 L/min max 140 PSI max







Regulator & gauge 3 manual section valves & manual main ON/OFF 140 L/min max 290 PSI max

ATRA20B14013M3



ATRA10B080X3M3

Regulator & gauge 2 electric & 1 manual section valves & electric main ON/OFF 140 L/min max 290 PSI max



ATRA20B14023E2M1



Use with ATCC2WV control box (below)

ARAG REGULATOR "MULTI CONTROL"

Regulator & gauge 3 electric & 1 manual section valves + electric main ON/OFF

140 L/min max 290 PSI max



ATRA20B14023E3M1



Use with ATCC3WVP3P control box (below)

ARAG SECTION VALVE

Single electric section valve (3 wire) 10 mm hose tail 140 L/min max 290 PSI max



CAP8630011

SOLENOID KIT (CONTROL SWITCH INCLUDED)



ATVS10B036RP

SOLENOID CONTROLLER (CONTROL BOX INCLUDED)

TIR® electric in cab controller Electric pressure regulator 3 solenoid section valves In-cab pressure gauge / 170 PSI

ATRT12B03024E3



MODULAR

35 L/MIN max flow rate

CONTROL BOX

1 way switch box 3 wire



CONTROL BOX

2 way switch box



CONTROL BOX

2 way and main ON/OFF switch box and cables

of cable



CONTROL BOX

3 way and main ON/OFF switch box and cables w/ pressure control switch 2/3 wire













DELAVAN 7802-201 PUMPWith 3D

quick attach
7.5L/min max
60psi max





DELAVAN 5930-201 PUMP With 5D quick attach 11.4L/min max 60psi max





DELAVAN FB2 PUMP

With 5D quick attach & cooling fins 26.5L/min max 100psi max

DELAVAN 12 VOLT PUMPS							
	Best for	Max Flow	Max Pressure	Pump Code	RRP Inc.	Pump, Reg & Filter Code	RRP Inc.
2200-201 pump w/ 10mm hose barbs	Spot spraying	3.8L/min	40psi	APD0038RP	\$160	N/A	
7801-201 pump w/ 3D quick attach	Spot spraying	3.8L/min	60psi	APD0038Q10ERP	\$235	APD0038Q10ERPK	\$432
7802-201 pump w/ 3D quick attach	Spot & small boom	7.5L/min	60psi	APD0077Q10ERP	\$243	APD0077Q10ERPK	\$440
7812-201 pump w/ 3/8" female threaded ports	Spot & small boom	7.5L/min	60psi	APD0077T10ERP	\$243	N/A	
7802-201HS pump w/ 3D quick attach & cooling fins	Spot & small boom	7.5L/min	100psi	APD0076Q10ERP	\$287	APD0076Q10ERPK	\$484
7822-201 pump w/ 5D quick attach	Spot & small boom	8.3L/min	60psi	APD0083Q10ERP	\$263	APD0083Q10ERPK	\$460
5930-201 pump w/ 5D quick attach	Spot & sml-med boom	11.4L/min	60psi	APD0114Q10ERP	\$351	APD0114Q10ERPK	\$548
5940-201 pump w/ 5D quick attach	Spot & sml-med boom	15.2L/min	60psi	APD0152Q12ERP	\$362	APD0152Q12ERPK	\$559
5950-201 pump w/ 5D quick attach	Spot & sml-med boom	19L/min	45psi	APD0190Q12ERP	\$445	APD0190Q12ERPK	\$642
FB2 pump w/ 5D quick attach & cooling fins	Med-lge boom	26.5L/min	100psi	APD0265Q12ERP	\$719	APD0265Q12ERPK	\$916

DELAVAN 24 VOLI FUMPS						
	Best for	Max Flow	Max Pressure	Amps	Code	RRP Inc.
7802-201/24 pump w/ 3D quick attach & cooling	Spot Spraying	7.5L/min	100psi	4.5 max	APD0076QV210E	\$341
5940-201/24 pump w/ 5D quick attach	Spot & sml-med boom	15.2L/min	60psi	6.7 max	APD0152QV212E	\$414

ADD ON - ACCESSORIES

DELAVAN 24 VOLT BUMBS

3.6M WIRE HARNESS KIT

With alligator clips & cigarette. Lighter adaptor - 10 amp ATCWL03612VSACRP **\$59**





QUICK ATTACH REGULATOR & GAUGE

To suit 3D quick attach ATRM020LQ10GRP \$148

To suit 5D quick attach ATRM020LQ12GRP **\$148**



QUICK ATTACH FILTER

To suit 3D quick attach ATPFS050Q10RP \$49

To suit 5D quick attach ATPFS050Q12RP







\$1,750 RRP INC. GST

APP0120GH030G

RAPID COMMANDO PUMP SKID

12L/min 360psi pump GX35 Honda Motor 30 metre hose reel mounted on portable skid with Turbo spray gun



\$4,914 m. s

ARS0340LH3K

BERTOLINI PUMP SKID

34L/min 580psi Bertolini pump, GX200 Honda Motor Suction filter, 3-way regulator

30 metre hose reel on portable skid with AHG104 heavy duty pistol grip spray gun



\$4,741 RRP INC. 63

ARS0330LH3K

MARUYAMA PUMP & HONDA GX200 SKID

33L/min 580psi pump GX200 Honda Motor 30 metre hose reel mounted on portable skid with Pistol Grip spray gun



665(L) x 700(W) x 580(H)

\$6,909 RRP INC. GST

ARS0330LR5K

MARUYAMA PUMP & HONDA GX200 SKID

33L/min 580psi pump GX200 Honda Motor 50 metre hose reel mounted on portable skid with Turbo spray gun

Rapid Commando Pumps with GX35 Honda engine	Max Flow	Max Pres-	Dimensions	Code	RRP inc.
RC pump skid w/ 30m x 8mm hose on manual reel & Turbo 400 gun	12L/min	360psi	550(L) x 380(W) x 380(H)	APP0120GH030G	\$1,750
Bertolini Pumps with GX200 Honda engine, complete with suction fil	ter & 3-way	regulato	r		
Bertolini pump skid w/ 30m manual reel & Heavy Duty Pistol Grip gun	22L/min	290psi	665(L) x 700(W) x 580(H)	ARS0220LH3K	\$4,797
Bertolini pump skid w/ 50m Buddy Smart Reel® & Turbo 400 spray gun	22L/min	290psi	665(L) x 700(W) x 580(H)	ARS0220LR5K	\$6,965
Bertolini pump skid w/ 30m manual reel & Heavy Duty Pistol Grip gun	34L/min	580psi	665(L) x 700(W) x 580(H)	ARS0340LH3K	\$4,914
Bertolini pump skid w/ 50m Buddy Smart Reel® & Turbo 400 spray gun	34L/min	580psi	665(L) x 700(W) x 580(H)	ARS0340LR5K	\$7,082
Bertolini pump skid w/ 100m Buddy Smart Reel® & Turbo 400 spray gun	34L/min	580psi	665(L) x 700(W) x 580(H)	ARS0340LR1K	\$7,825
Bertolini pump skid w/ 150m Buddy Smart Reel® & Turbo 400 spray gun	34L/min	580psi	665(L) x 700(W) x 580(H)	ARS0340LR6K	\$8,048
Bertolini pump skid w/ 30m manual reel & Heavy Duty Pistol Grip gun	54L/min	580psi	665(L) x 700(W) x 580(H)	ARS0540LH3K	\$5,358
Bertolini pump skid w/ 50m Buddy Smart Reel® & Turbo 400 spray gun	54L/min	580psi	665(L) x 700(W) x 580(H)	ARS0540LR5K	\$7,525
Bertolini pump skid w/ 100m Buddy Smart Reel & Turbo 400 spray gun	54L/min	580psi	665(L) x 700(W) x 580(H)	ARS0540LR1K	\$8,268
Bertolini pump skid w/ 150m Buddy Smart Reel & Turbo 400 spray gun	54L/min	580psi	665(L) x 700(W) x 580(H)	ARS0540LR6K	\$8,492
Maruyama Pump with GX200 Honda engine, complete with suction f	ilter & 3-wa	y regulat	or		
Maruyama pump skid w/ 30m manual reel & heavy duty Pistol Grip gun	33L/min	580psi	730(L) x 550(W) x 650(H)	ARS0330LH3K	\$4,741
Maruyama pump skid w/ 50m Buddy Smart Reel® & Turbo 400 spray gun	33L/min	580psi	730(L) x 650(W) x 588 (H)	ARS0330LR5K	\$6,909
Maruyama pump skid w/ 100m Buddy Smart Reel® & Turbo 400 spray gun	33L/min	580psi	730(L) x 710(W) x 760(H)	ARS0330LR1K	\$7,652
Maruyama pump skid w/ 150m Buddy Smart Reel® & Turbo 400 spray gun	33L/min	580psi	730(L) x 710(W) x 760(H)	ARS0330LR6K	\$7,875